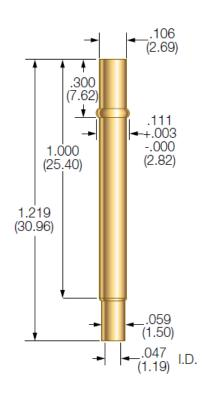
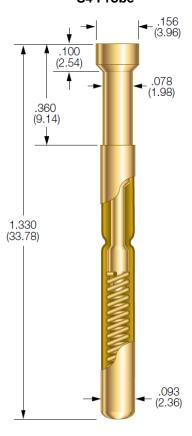
# R4 Receptacle



## S4 Probe

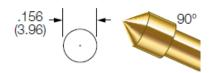




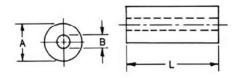
## Supplied as Pack



### S4 Probe Type E Tip



### Collar



Material Delrin Outside Dia. A 1/4 Inside Dia. B 0.106 Length L 1/8

# **Collar Fitted to Receptacle**







Iss.	Date	Change No. (Desc.)	App'd
01	Feb16	Original	MDK

$\oplus$
----------



Scale Not To Scale

Units

Units
Dimensions
in square
brackets []
are in mm.

Unless otherwise specified,
all dimensions apply after
finish.

Tolerances						
.x	.xx	.xxx	Angles	Hole Dia		
±0.1	±0.05		±1 deg	+0.05 -0.00		

### Material

### Finish

Clean and Burr Free

<b>Designed</b> Nick Massey	Date May 2012	
<b>Drawn</b> Matthew Kendall	Date Feb 2016	
Checked	Date	
Released	Date	

# Merifix Electronics North Vancouver BC Canada

This drawing is issued by Merifix Electronics in confidence and is not to be reproduced or released, in whole or in part, without the prior written permission of Merifix. The information contained herein is the property of Merifix and is to be used only for the purpose for which it is submitted.

# **Locating Probe S4 Customer Drawing**

Part Number(s)

15025/XX

**Drawing Number** 

16252-01

Sheet 1 of 1